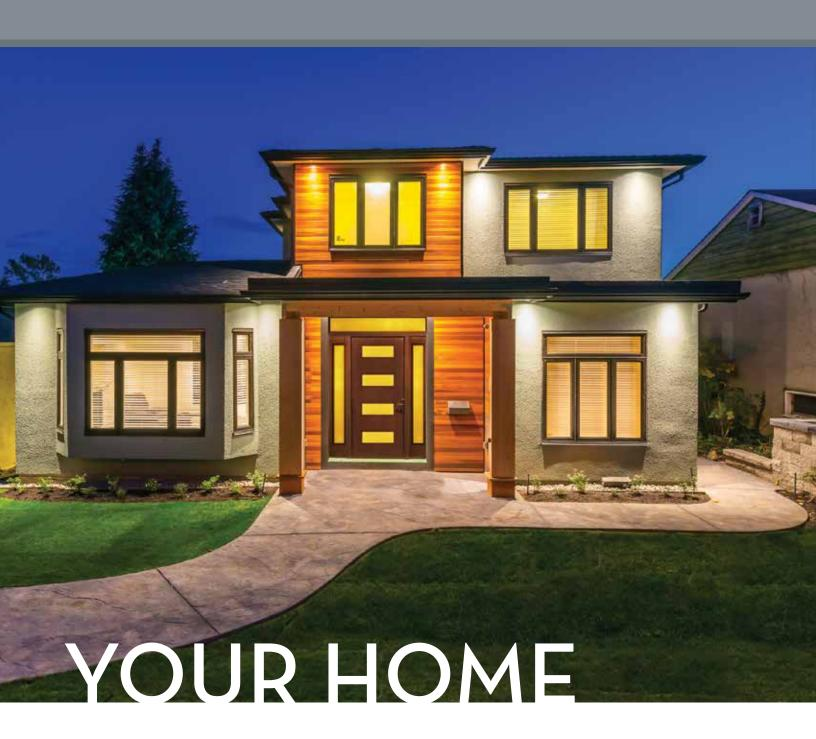






DOORLITE COLLECTION

www.trimlite.com



Homes come in every shape, size and design. So, whether your home is old or new, big or small, Contemporary or Colonial, finding a glass style that compliments what you have is important.

Our designers understand this. They have created designs that are simple to intricate, clear to obscure. This is where solid metals, textured and beveled glass come together to create true works of art. Everyone is different and so are our designs.

Let Trimlite help you create a front entrance that will be the focal point of your home and a true reflection of your taste and style. So now, it's your time to choose.




TABLE OF CONTENTS

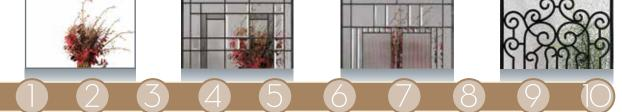
	Privacy Guide		4-5	Lexington	Patina	34-35
	Specifications		6-7	Royston	Patina	36
	Design Guide		8-11	Auburn	Patina	37
N	Eastmont	Patina	12-13	Perimeter	Sandblast	38-39
M	Manhattan	Patina	14	Pinehurst	Forged Iron	40
	Granville	Patina	15	Verona	Forged Iron	41
	Sullivan	Sandblast	16	Riverton	V-Groove	42
	Waterton	Patina	17	Star	Brass and Zinc	43
	Modena	Patina and Zinc	18-19	Retro Seri	es	44-45
	Hollister	Patina	20-21	Solution S	eries	46-49
	Canterbury	Patina	22-23	Internal B	inds Raise, Lower and Tilt	50-51
	Adelaide	Patina	24-25	Venting		52-55
	Artisan	Patina	26-27	Clear One	Lites	56
	Harlow	Patina	30-31	Internal G	rids	57
	Niagara	Brass, Patina and Zinc	32	Mix and M	atch	58
	Everton	Patina and Zinc	33			

PRIVACY GUIDE

Trimlite offers an extensive line of designs to choose from and the degree of openness or obscurity varies considerably. To help your decision making process we have photographed each design under controlled circumstances so that you can see the difference. With each picture, we have included a number which represents the 'Privacy Level' for that particular design. This number will be referenced on the individual product page as well. Note: this 'guide' is subjective. It should only be used when comparing Trimlite designs.

B:BRASS FI:FORGED IRON P:PATINA Z:ZINC





COMPLETELY CLEAR

Objects can be clearly seen through the glass from the opposite side.

DIFFUSED/DISTORTED

Objects are distorted, but can still be detected from the opposite side.

COMPLETELY OPAQUE

Only light will travel through from the opposite side.



PRIVACY

Modena P18 | P.Z



Niagara P32 | B.P.Z. 7



Perimeter P38



Pinehurst P40 | FI



Riverton P42



Royston P36 | P



Star P43 | B.Z



Sullivan P16



Verona P41 | FI



Waterton P17 | P



Please Note: Due to ongoing product development Trimlite reserves the right to make changes in design, materials and specifications without notice. Please contact your dealer for more information.

Doorlites featured in either smooth (white), woodgrain (stained), or fir (stained) fiberglass doors. Some exceptions apply. Door slabs supplied by Plastpro, inc., a leading manufacturer of fiberglass door products. Contact your dealer for a complete list of Plastpro products available in your area.



SPECIFICATIONS

CONSTRUCTION

- Handcrafted, our decorative glass panels stay true to their stained glass roots.
- Our selection of premium art glass and bevels, which makes our designs come to life, are hand cut and fitted. Careful consideration is given to choosing textures, complementing elements are crucial to a design's given appeal.
- Using solid metals, where all of the joints are soldered by hand, ensures the panels will be strong enough to withstand daily use.
- Once assembled, the panel undergoes a thorough cleaning and inspection process. This attention to detail is our assurance of quality to you.

GLASS VARIATION

Decorative pattern glass is handmade. Through this process, slight imperfections or discolourations are inherent characteristics of all handcrafted glass. Bubbles or seeds, slight surface flaws and subtle variations in textures vary depending on the pattern. Some glass patterns, like Swirl and Drawn, are more likely to have these inclusions. They are not considered defects.



Swirl Glass Detail



Drawn Glass Detail

CAMING OPTIONS

Hand soldered metals in 3 finishes. See individual product pages for availability.



Brass CamingSubtle gloss finish that defines luxury and style.



Patina CamingBlack satin finish offers
a rustic or antique look to
your home.



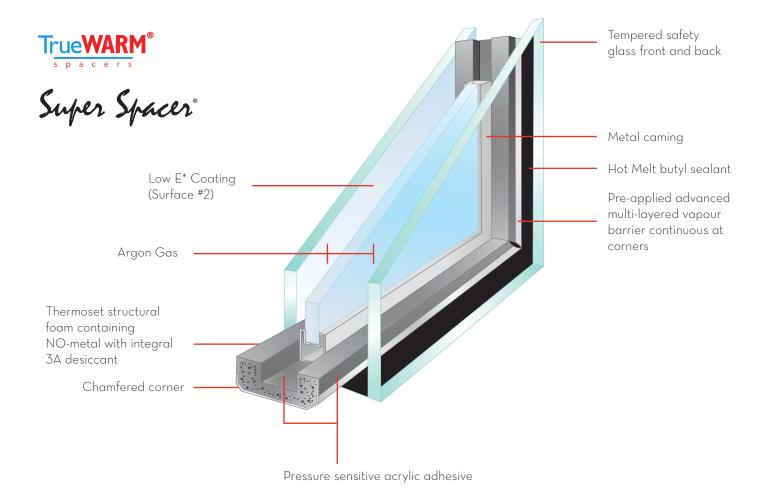
Zinc CamingBrushed chrome appearance brings a contemporary look to your entrance.

INSULATING SYSTEM

All Trimlite Decorative Doorlites are made with Super Spacer® Cushion Edge™, a flexible, U-shaped, silicone foam tape product used to wrap around and cushion our center decorative panel. Featuring a vapor barrier backing, the product used in combination with Hot Melt butyl, provides a superior Warm-Edge seal.

PERFORMANCE FEATURES

- Warm-Edge Benefits: Superior silicone foam insulation, low thermal conductivity
- Silicone Foam Features: Excellent UV resistance and extreme temperature performance
- Dual-Seal Performance: Chamfered corners for increased sealant depth
- Tempered Safety Glass for your piece of mind
- Low E* with Argon Gas for your comfort



All Trimlite Doorlites are certified by the National Accreditation and Management Institute, Inc. (NAMI).

All Trimlite products are energy tested. Consult your dealer for specific energy ratings.

Warranties: Our products are covered by separate limited warranties. Please contact your dealer for more information.

SuperSpacer®, TrueWarm® and Cushion Edge™ are all registered trademarks of QUANNEX BUILDING PRODUCTS.

*Our doorlites are available with Low E and Argon. However, some exceptions may apply. Contact your dealer for more details.

DESIGN IDEAS | MODERN FARMHOUSE



A balanced blend of modern and rustic, the Modern Farmhouse style continues to be a rising trend. We paired some of our favorite door and glass options that intelligently mix modern and traditional.



DESIGN IDEAS | CONTEMPORARY



Contemporary homes reflect the architecture and design of today. They represent smart design and curb appeal. We selected several doors that we believe represent the ethos of now and can be loved forever.



DRS00 with 2203 6-Lite Solution Series Sandblast



DRS00 with 0806 5-Lite Sandblast



DRS00 with 2264 Granville



DRG40 with 2264 Perimeter

DESIGN IDEAS | CRAFTSMAN



Craftsman homes emphasize hand-worked touches and beautiful detailing. Popularized at the turn of the 20th Century, it remains a popular design aesthetic. We have recommended several door and glass options that give you the beautiful detailing a craftsman home requires.



DRS2B with 2236 Artisan



DRG29 with 2248 Royston



DRS00 with 2264 Manhattan



DRG40 with 2208 Waterton



DRS3F with 2215 Harlow

DESIGN IDEAS | TRADITIONAL



Traditional homes are comforting and classic. Their interiors are calm, orderly and familiar. Everything matches and is consistent. We suggest these doors for completing the look in a traditional home style and décor.



DRS20 with 1842OV Star



DRG29 with 2248 Riverton



DRS40 with 2236 Niagara



DRG29 with 2248 Everton



DRS00 with 2264 Canterbury

Eastmont Eastmont 0836* 2236* 0848 2248 0764* 2264 2215* 2208* Patina Glass size: 0764 / 2264 / 0764 Door: Fiberglass DRS2980 NOTE: Transom and custom sidelites are available. Contact your local dealer for more information. *Available with Solution Series frame. Sidelite: Fiberglass SLS3080 (8 Ft. Entry)

12 TRIMLITE DOORLITES





O764 / 2264 / O764 with Transom



0848 / 2248 / 0848






• Privacy Guide. See pages 4 and 5.

^{**} Shown in the Plastpro Shaker 3 panel fiberglass door. Available in 2/8, 2/10 & 3/0 x 6/8.


Manhattan







O836 / 2236 / O836 with Transom



Privacy Guide. See pages 4 and 5.



 $^{^{*}}$ Shown in the Plastpro Shaker 3 panel fiberglass door. Available in 2/8, 2/10 & 3/0 x 6/8.

Granville




0848 / 2248 / 0848




0836 / 2236 / 0836

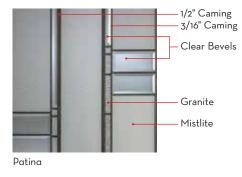


O764 / 2264 / O764 with Transom











Privacy Guide. See pages 4 and 5.

 $^{^{*}}$ Shown in the Plastpro Shaker 3 panel fiberglass door. Available in 2/8, 2/10 & 3/0 x 6/8.

Sullivan







3/4" Clear

PRIVACY

• Privacy Guide. See pages 4 and 5.



 ${\sf Sandblast}$

Waterton



0848 / 2248 / 0848





0764 / 2208 / 0764



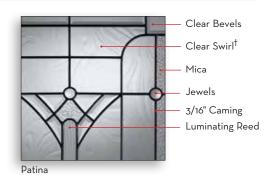
Waterton	0836*	2236*	0848	2248	0764*	2264	2208*
Patina	-	-	-	-	-	-	-

NOTE: Transom and custom sidelites are available. Contact your local dealer for more information. *Available with Solution Series frame.



• Privacy Guide. See pages 4 and 5.

[†]Swirl glass often contains small bubbles/surface imperfections. They are not considered defects. See page 6 for more information.




Modena





2236 / 2236 Zinc



O764 / 2215 Patina (x3)




2264 / O764 Patina



O848 / 2248 / O848 with Transom Zinc



O764 / 2215** / O764 Patina



 $\ensuremath{^{**}}$ Shown in the Plastro Shaker 3 panel fiberglass door. Available in 2/8, 2/10 & 3/0 x 6/8.




Mainlites and Sidelites are reversible. Simply rotate the insert to create the look that works for you.



• Privacy Guide. See pages 4 and 5.

Hollister

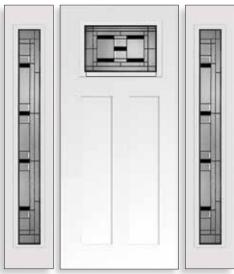








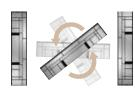
2215**



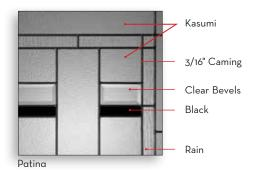
0764 / 2215* / 0764



O836 / 2236 / O836



Sidelites are reversible. Simply rotate the insert to create the look that works for you.



PRIVACY

• Privacy Guide. See pages 4 and 5.



O848 / 2248 / O848 with Transom

- * Shown in the Plastpro Shaker 3 panel fiberglass door. Available in 2/8, 2/10 & 3/0 x 6/8.
- ** Shown in Plastpro Fir Shaker 3 panel fiberglass door. Available in 2/8, 2/10 & 3/0 x 6/8.

Canterbury









O836 / 2236 / O836

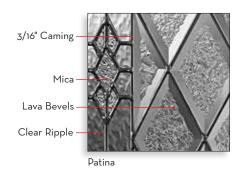
2210C

0848 / 2248 / 0848





*Shown in Plastpro DRS2O fiberglass door. Only available in $3/0 \times 6/8$.



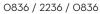


Privacy Guide. See pages 4 and 5.

Adelaide











2515* / 0764



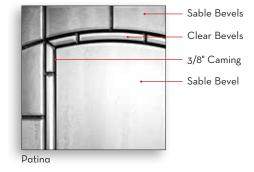
0848 / 2248 / 0848



2210C



O764 / 2264 / O764 with Transom






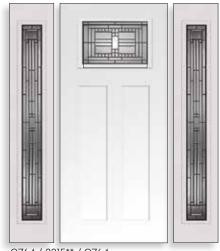
Privacy Guide. See pages 4 and 5.

- $\ensuremath{^*}$ Shown in the Plastpro Craftsman 6 panel fiberglass door. Only available in $2/10 \& 3/0 \times 6/8$. Not available in steel. Optional matching Dentil Shelf available.
- ** Shown in Plastpro Fir Shaker 3 panel fiberglass door. Available in 2/8, 2/10 & 3/0 x 6/8.

Artisan









0764 / 2215** / 0764

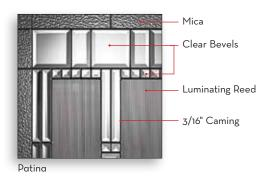


O848 / 2248 / O848 with Transom

- * Shown in the Plastpro Craftsman 6 panel fiberglass door. Only available in 2/10 & 3/0 x 6/8. Not available in steel. Optional matching Dentil Shelf available.
- $\ensuremath{^{**}}$ Shown in the Plastpro $\,$ Shaker 3 panel fiberglass door. Available in 2/8, 2/10 & 3/0 x 6/8.



0880 / 2280 / 0880 (8ft entry)





• Privacy Guide. See pages 4 and 5.





▲ Glass: Sandblast 2203 (x6) Door: DRSOO Sidelites: Direct Set Sandblast











0764 / 2515* / 0764



O764 / 2264 / O764 with Transom

- * Shown in the Plastpro Craftsman 6 panel fiberglass door. Only available in 2/10 & $3/0 \times 6/8$. Not available in steel. Optional matching Dentil Shelf available.
- $\ensuremath{^{**}}$ Shown in the Plastpro Shaker 3 panel fiberglass door. Available in 2/8, 2/10 & 3/0 x 6/8.



Granite 3/8" Caming Clear Bevels Narrow Reed 3/16" Caming Sandblast



Patina

• Privacy Guide. See pages 4 and 5.



Niagara







O718 Zinc

O764 / *1842OV / O764 w/Transom Zinc

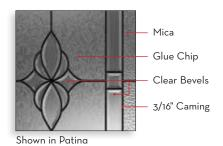




221OSB Patina

O836 / 2236 Brass

*Shown in Plastpro DRS2O fiberglass door. Only available in 3/0 x 6/8.



	0718	0836*	2236*	0848	2248	0764*	1842OV	2210SB
Brass								
Patina								
Zinc								

NOTE: Transom and custom sidelites are available. Contact your local dealer for more information. *Available with Solution Series frame.

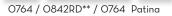


Privacy Guide. See pages 4 and 5.

Everton









O836 / 2236 / O836 Patina



0848 / 2248 / 0848 Zinc



O764 / 2264 / O764 w/Transom Zinc

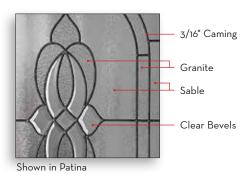
^{**}Shown in a steel door. Not available in fiberglass.



• Privacy Guide. See pages 4 and 5.

Everton	0836*	2236*	0848	2248	0764*	2264	842RD	1842OV
Patina	•			•				
Zinc								-

NOTE: Transom and custom sidelites are available. Contact your local dealer for more information. *Available with Solution Series frame.



^{*}DRS2O only available in $3/0 \times 6/8$.

Lexington





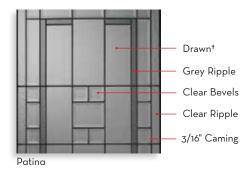















• Privacy Guide. See pages 4 and 5.



O764 / 2515* / O764 with Transom

- * Shown in the Plastpro Craftsman 6 panel fiberglass door. Only available in $2/10 \& 3/0 \times 6/8$. Not available in steel. Optional matching Dentil Shelf available.
- $\ensuremath{^{**}}$ Shown in Plastpro Fir Shaker 3 panel fiberglass door. Available in 2/8, 2/10 & 3/0 x 6/8.
- [†] Drawn glass often contains surface imperfections. They are not considered defects. See page 6 for more information.

Royston









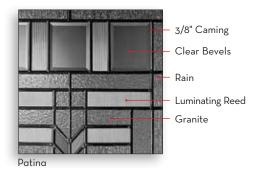
0848 / 2248 / 0848



• Privacy Guide. See pages 4 and 5.

Royston	0836*	2236*	0848	2248	0764*	2264	2208*	2215*	2515	
Patina		-	-	-	-	-	-	-	-	
NOTE: Transom and custom sidelites are available. Contact your local dealer for more information.										

 * Shown in the Plastpro Craftsman 6 panel fiberglass door. Only available in 2/10 & 3/0 x 6/8. Not available in steel. Optional matching Dentil Shelf available.



*Available with Solution Series frame.


^{**} Shown in the Plastpro Shaker 3 panel fiberglass door. Available in 2/8, 2/10 & 3/0 x 6/8.

Auburn



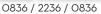






0764 / 2215** / 0764







0764 / 2264 / 0764



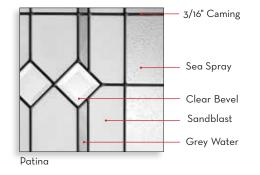
O848 / 2248 / O848 with Transom



Privacy Guide. See pages 4 and 5.

Auburn	0836*	2236*	0848	2248	0764*	2264	2215*	2515	2210C
Patina									

NOTE: Transom and custom sidelites are available. Contact your local dealer for more information. *Available with Solution Series frame.



 $^{^{\}ast}$ Shown in the Plastpro Craftsman 6 panel fiberglass door. Only available in 2/10 & 3/0 x 6/8. Not available in steel. Optional matching Dentil Shelf available.

^{**} Shown in the Plastpro Shaker 3 panel fiberglass door. Available in 2/8, 2/10 & 3/0 x 6/8.

Perimeter



38 TRIMLITE | DOORLITES



 $^{^*}$ Shown in the Plastpro Craftsman 6 Panel fiberglass. Only available in 2/10 & 3/0 x 6/8. Not available in steel. Optional matching Dentil Shelf available.

 $^{^{**}}$ Shown in the Plastpro Shaker 3 Panel fiberglass door. Available in 2/8, 2/10 & 3/0 x 6/8

Pinehurst





0764 / 2264 / 0764 with Transom




0848 / 2248 / 0848


Castlite

Pinehurst	0848	2248	0764	2064	2264
Forged Iron	-	-	-	-	-
NOTE: Transom ar					ion.



• Privacy Guide. See pages 4 and 5.








Mainlites and Sidelites are reversible. Simply rotate the insert to create the look that works for you.

3/8" Round Bar Sandblast



Forged Iron



0848 / 2248





• Privacy Guide. See pages 4 and 5.






2248 / 2248 with Transom

Verona	0848	2248	0764	2264
Forged Iron	•	•	•	•

NOTE: Transom and custom sidelites are available. Contact your local dealer for more information.

Riverton



2236 / 0836

Riverton	0836*	2236*	0848	2248	0764*	2064	2264	2215*	2515
V-Groove									
NOTE: Transom and cu Series frame.	ıstom side	elites are r	not availak	ole for thi	s design.*	Available	with Sol	ution	

2064 or 2264

2248 / 0848

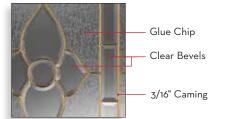
2215**

 $^{^{*}}$ Shown in the Plastpro Craftsman 6 panel fiberglass door. Only available in 2/10 & 3/0 x 6/8. Not available in steel. Optional matching Dentil Shelf available.

^{**} Shown in the Plastpro Shaker 3 panel fiberglass door. Available in 2/8, 2/10 & 3/0 x 6/8.



*Shown in Plastpro DRS2O fiberglass door. Only available in $3/0 \times 6/8$.



Shown in Brass

PRIVACY

• Privacy Guide. See pages 4 and 5.

Star	0836*	2236*	0848	2248	0764*	1842OV
Brass						
Zinc						

NOTE: Transom and custom sidelites are available. Contact your local dealer for more information. *Available with Solution Series frame.

Retro Series



GLASS SIZES























GLASS OPTIONS






Roof Top 8



Sable 8









* Shown in the Plastpro Craftsman 6 panel fiberglass door. Only available in 2/10 & $3/0 \times 6/8$. Not available in steel. ** Shown in the Plastpro Shaker 3 panel fiberglass door. Available in 2/8, 2/10 & 3/0 x 6/8.

Solution Series



Solution Series - Door Design Options



PATENTED FRAME DESIGN



PRODUCT FEATURES

- Available in white or tan
- Shaker style low profile
- · No screws, plugs, or holes
- Textured vertical grain pattern
- Patented frame system
- · Connects modern, craftsman, or mid-century architectural styles
- Available in 10 sizes -- 0764, 0806, 0808, 0836, 2203, 2208, 2210, 2215, 2217 and 2236. 2215 size also available with 3-Lite and 6-Lite SDL Bars.

FRAME DETAIL Side Profile




Front Profile



Solution Series - Size and Glass Options

Select from one of our designs, or create your own. (Doors shown are 6/8 in height.)

DOORLITE SIZES



Note: Design layouts for 8/0 doors available. Contact your dealer for more information. *External bars.

GLASS OPTIONS





Internal Blinds Between Glass



MAINLITES










2064 or 2264 2080 or 2280 (8ft entry)


SIDELITES













BENEFITS

- Blinds between glass require no dusting
- No exposed cords
- One control system provides raise/lower AND tilt options in one easy operator design
- 12.5mm white slats

Venting Doorlites



Venting Doorlites "EZ" Lift



Our EZ Lift vent incorporates a spring assist, making it very easy to operate. No more bending down. Simply unlock, and adjust.

- All precision injection molded parts
- Spring assist for easy operation
- Maintenance free
- Cam lock for your piece of mind
- Removable screen
- Full half vent for maximum air flow



Locking Latch



Window Handle for Easy Operation









HALF VENT







2236 Internal Grid* 12L



2236* Rain

- All precision injection molded parts
- Ergonomic handle design combines functionality with a modern look
- Reinforced latch system allows for travel free operation
- Removable screen
- *Note: Contact your dealer for a complete list of grid and glass options available in your area.



VENTING EXTENSIONS

Now you take our standard half vent and make it into a full view insert by adding our unique Venting Extension.



2236 with Extension

- Extensions interlocks with our 2236 creating a full view doorlite
- Venting in middle of door allows for easier operation
- No more damaged screens from pets

Venting Doorlite - Options



We now offer our venting products with a twist...Black exterior and White interior! Our exterior components are not painted. All parts are moulded using 100% black material, ensuring durabitly and performance. Now you can create a more dramatic look, without compromise.



Outside





2064*/2264*



2248*



2236

Standard Doorlite - One Lites

CLEAR ONE LITE
































2236 One Lite

Want privacy in your doorlite... Consider these obscure glass options

NOTE: Obscure options are special order. Please contact your dealer for more information.













Rain 9

TRADITIONAL



















2248 12L White Internal Grid



0836 3L

2236 9L





0764 5L



2215** 3L



2215** 6L

**Shown in the Plastpro Shaker 3 panel fiberglass door. Available in 2/8, 2/10 & 3/0 x 6/8.

PRAIRIE



2236 9L



0836 6L



2236 9L



0848 6L



2248 9L



0764 6L



2064 9L



2264 9L

STANDARD GRIDS

Indicate bar preference when ordering.



5/8" x 1/4" Flat Bar White





Need more performance in your doorlite... Consider

Cardinal LoE²-272 Glass

Available in the clear and white internal grid options, the insulating value of Cardinal's $Lo\bar{E}^2$ -272 patented coating is nearly double that of an ordinary insulated glass unit. In winter, LoE2-272 reflects heat back into the room. In summer, it rejects the sun's heat and damaging UV rays. The coating is virtually invisible to the eye yet blocks 84% of the sun's harmful ultraviolet rays. In fact, LoĒ²-272 is the clearest, highest performing glass you can buy.

Some items are special order. For a complete list of sizes, glass and grid options available in your area, contact your dealer for more information.

SPECIAL ORDER GRIDS

Additional grid options available in various colours, sizes and patterns, contact your dealer for more information.



764 / 2064 or 2264 / 764 White Internal Grid

Design your entrance using the following suggestions as your guide. Contact your dealer for more information.

			SIDELLITE OPTIONS
DOOR	SIDELITE OPTIONS	DOOR	SIDELITE OPTIONS
0718	O836 O764	2080 or 2280	0880
O836×2	O836 O764	2208 or 2210	O836 O764
2036 or 2236	0836 O764	2215 or 2217	0764
O848x2	O848 O764	2515	0764
2248	O848 O764	O842RD	0764
0764x2	0764	1842OV	0764
2064 or 2264	0764	221OC	O836 O764
O880×2	0880	221OSB	O836 O764

Indicates an 8-foot High Entrance

RD: Round Top **OV**: Oval **SB**: Sunburst Top **C**: Camber Top

Our complete series of "Elite" frames, whether injection moulded or extruded PVC, all have a matching woodgrain with a low profile and screw plug system.

Our Colonial "Plus" PVC frame profile is raised with a smooth (white) or woodgrain (tan) surface. It also comes with the continuous screw strip cover feature.

Our Mid-Century Modern (MCM) frame profile features a clean, contemporary look. It also comes with the continuous screw strip cover feature.

Our Solutions frame, featuring our patented* compression seal technology, eliminates the need for screws, ensuring a seamless profile. *US Patent Number 9,617,779

For a more detailed breakdown of our different frame options, please refer to the following:



ELITE WHITE FRAME - This is our Standard Maintenance Free White Frame

(Does not require painting). Specifications are:

Construction - Injected Moulded Low Profile

Surface - Woodgrain

Material - White Polypropylene or White PVC

Glazing Material - White foam adhesive on both channels

(frame to glass & frame to door) or rubber gasket (PVC)

Plugs - Used to cover screw holes

Note: 18420V has a raised profile.



ELITE TAN FRAME - This is our Standard Frame for Painting or Staining.

Specifications as follows:

Construction - Injected Moulded Low Profile

Surface - Woodgrain

Material - TAN PC/ABS or Tan PVC

Glazing Material - Foam tape on both channels (black two sided tape frame to glass

& white one sided tape frame to door) or rubber gasket (PVC)

Plugs - Used to cover screw holes

Note: 18420V has a raised profile.



COLONIAL "PLUS" PVC FRAME - This is our Raised Profile PVC Frame.

Specifications as follows:

Construction - Extruded Raised Profile w/mechanical joints (glued)

Surface - Smooth (White) or Woodgrain (Tan)


Material - White PVC (does not require painting) or Tan PVC (for staining or painting)

Glazing Material - Co-Extruded colour matched rubber gasket on both channels

(frame to glass & frame to door)

Strips - Continuous strips to cover screw holes

Note: Not available in round tops and ovals.



MCM PVC FRAME - This is our Flat Profile PVC Frame. Specifications as follows:

Construction - Extruded Flat Profile w/mechanical joints (glued)

Surface - Smooth (White)

Material - White PVC (does not require painting)

Glazing Material - Co-Extruded colour matched rubber gasket on both channels

(frame to glass & frame to door)

Strips - Continuous strips to cover screw holes

Note: Not available in round tops and ovals.



SOLUTION SERIES FRAME - This is our Flat Profile ABS Frame. Specifications as follows:

Construction - Injected Moulded Flat Low Profile

Surface - Woodgrain

Material - White ABS (for painting) or Tan ABS (for staining)

Glazing Material - Foam tape on both channels (black two sided tape frame to glass & white one-sided tape frame to door)

Screwless Frame - No screws, no screw plugs, no screw strips

Sizes - 0764, 0806, 0808, 0836, 2203, 2208, 2210, 2217, 2236, 2215 (1-Lite, 3-Lite, & 6-Lite) Only.

Frame Profles

Our complete series of "Elite" frames, whether injection moulded or extruded PVC, all have a matching woodgrain with a low profile and screw plug system.

Our Colonial "Plus" PVC frame profile is raised with a smooth (white) or woodgrain (tan) surface. It also comes with the continuous screw strip cover feature.

Our Mid-Century Modern (MCM) frame profile features a clean, contemporary look. It also comes with the continuous screw strip cover feature.

Our Solutions frame, featuring our patented* compression seal technology, eliminates the need for screws, ensuring a seamless profile. *US Patent Number 9,617,779

For a more detailed breakdown of our different frame options, please refer to the following:



ELITE WHITE FRAME - This is our Standard Maintenance Free White Frame

(Does not require painting). Specifications are:

Construction - Injected Moulded Low Profile

Surface - Woodgrain

Material - White Polypropylene or White PVC

Glazing Material - White foam adhesive on both channels

(frame to glass & frame to door) or rubber gasket (PVC)

Plugs - Used to cover screw holes

Note: 18420V has a raised profile.



ELITE TAN FRAME - This is our Standard Frame for Painting or Staining.

Specifications as follows:

Construction - Injected Moulded Low Profile

Surface - Woodgrain

Material - TAN PC/ABS or Tan PVC

Glazing Material - Foam tape on both channels (black two sided tape frame to glass

& white one sided tape frame to door) or rubber gasket (PVC)

Plugs - Used to cover screw holes

Note: 18420V has a raised profile.



COLONIAL "PLUS" PVC FRAME - This is our Raised Profile PVC Frame.

Specifications as follows:

Construction - Extruded Raised Profile w/mechanical joints (glued)

Surface - Smooth (White) or Woodgrain (Tan)

Material - White PVC (does not require painting) or Tan PVC (for staining or painting)

Glazing Material - Co-Extruded colour matched rubber gasket on both channels

(frame to glass & frame to door)

Strips - Continuous strips to cover screw holes

Note: Not available in round tops and ovals.



MCM PVC FRAME - This is our Flat Profile PVC Frame. Specifications as follows:

Construction - Extruded Flat Profile w/mechanical joints (glued)

Surface - Smooth (White)

Material - White PVC (does not require painting)

Glazing Material - Co-Extruded colour matched rubber gasket on both channels

(frame to glass & frame to door)

Strips - Continuous strips to cover screw holes

Note: Not available in round tops and ovals.



SOLUTION SERIES FRAME - This is our Flat Profile ABS Frame. Specifications as follows:

Construction - Injected Moulded Flat Low Profile

Surface - Woodgrain

Material - White ABS (for painting) or Tan ABS (for staining)

Glazing Material - Foam tape on both channels (black two sided tape frame to glass & white one-sided tape frame to door)

Screwless Frame - No screws, no screw plugs, no screw strips

Sizes - 0764, 0806, 0808, 0836, 2203, 2208, 2210, 2217, 2236, 2215 (1-Lite, 3-Lite, & 6-Lite) Only.

Size Specifications

Please refer to the following guide to confirm what sizes are available in our different product choices. Contact your dealer for product availability in your area.

	NAME		SI	ZE	S																											
		PAGE	0718	0836	2236	0848	2248	0764	2064	2264	2203	9080	0808	2215 (3-lite)	2215 (6-lite)	O880 (8ft)	2280 (8ft)	2208	2210	2217	2215	2515	O842RD	18420V	2210SB	2210C	Transom	Brass	Patina	Zinc	Forged Iron	Privacy
	Adelaide	24		-	-	-	-	-		-											-	-				-	-		-			8
	Artisan	26		-	-	-		-	-	-						-	-				-	-					-		-			7
	Auburn	37		-	-	-	-	-		-											•	-				-	•		-			7
	Cantebury	22		-		-		-		-														-		-	-		-			8
	Eastmont	12		-	-	-		-		-								-			-						-		-			8
	Everton	38		-	-	-		-		-													•	-			-		-	-		7
	Granville	15		-	-	-		-		-											-						-		-			7
	Harlow	30		-	-	-	-	-		-											-	-					-		-			8
SERIES	Hollister	20		-	-	-	-	-		-											-						-		-			7
SER	Lexington	34		-	-	-	-	-		-								-			•	•					•		-			5
8	Manhattan	14		-	-	-	-	-		-											•					-	•		-			8
DECO	Modena	18		-	-	-	-	-		-																	•		-	•		7
	Niagara	32	-	-	-	-	-	-																-	•		•	-	-	•		7
	Perimeter	38		-		-		-	-	-	-					-	-	-		-	-	-					-					8
	Pinehurst	40				-		-	-	-																	-				-	9
	Riverton	42		-		-		-	-	-											-	-										8
	Royston	36		-	-	-		-		-								-			-	-					-		-			8
	Star	43		=	-	=		=																-			-	-		-		4
	Sullivan	16		-		-		-		-																	-					8
	Verona	41				=		=		-																	-				-	9
	Waterton	17		=	=	-		-		-								-									-		-			5
Si	Chords	45,48		-	-	-		-	-	-	-	-	-	-	-			-	-	•	-						-					8
ERIE	Mistlite	45,48		=	-	-	-	-	-	-	-	-	-	-	-			-	-	-	-						-					8
RO 3	Narrow Reed	45,48		-	-	-		-	-	-	•	-	-	-	-			-	-	•	-						-					8
/RET	Roof Top	45,48		-	-	-	-	-	-		-		-	-	-			-	-								-					8
NO	Sandblast	45,48		-	-	-		-	-	-	•	-	-	-	-			-	-	-	-						-					9
SOLUTION/RETRO SERIES	Sable	45,48		-		-		-		-	-	-	-	-	-			-	-	-	-						-					8
SC	Screen Dot	45,48		-	-	-		-	-	-		-	-	-	-			-		-	-						-					7

Transoms: Available as special order for Decorative, Retro and Solutions Series. Exceptions Noted. Please contact your dealer for more information.

Note: Due to ongoing product development we reserve the right to make changes in design, materials and specifications without notice.



Canada

WEST SURREY, BC

T 604.533.4111 TF 877.933.4111 F 604.533.2026

EASTBURLINGTON, ON

T 905.335.1559 TF 888.335.1559 F 905.248.3757 DEALER STAMP

USA

WEST RENTON, WA

T 425.251.8685 TF 800.929.3371

EAST
ASHTABULA, OH
TF 800.929.3371



www.trimlite.com

info@trimlite.com



CONTACT

Phones Edmonton 780 437 1151 Calgary 403 450 7781 **Toll-Free** 1 800 232 9454



Edmonton West

18528 111 Ave NW Edmonton, AB T5S 2V4



Edmonton South

8716 51 Ave NW Edmonton, AB T6E 5E8

Hours

Monday - Friday 8:00 AM - 6:00 PM Saturday 10:00 AM - 2:00 PM **Sunday Closed**



Calgary

5720 Burbank Crescent SE Calgary, AB T2H 1Z6







